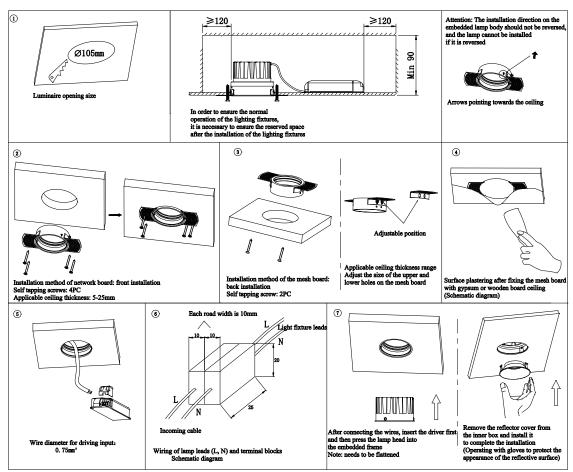
Model: ULTRA 4" Circular borderless anti fog lamp (DLN44)

Installation Precautions:

- 1. Please read the instruction manual carefully and follow the instructions before installation;
- 2. The product is installed by a professional electrician. To avoid the risk of electric shock, please confirm to turn off the power before installation and maintenance;
- 3. Suitable for indoor installation and use (not suitable for humid environments);
- 4. The lighting fixtures can be embedded into the surface of the ceiling, but do not cover them with insulation or flammable materials to avoid causing a fire;
- 5. Do not install the lighting fixtures on unstable and unstable skylights to prevent them from falling;
- 6. The light source of this lamp is non replaceable, and once it needs to be replaced (such as at the end of the lamp's lifespan), the entire lamp should be replaced;
- 7. Keep this manual properly for future use.

Light Installation and Wiring:



- * If the driver of the light comes with lead wires, and the leads need to be connected with an independent terminal block (refer to Figure 3 for wiring), the size of the terminal block for each line should not be less than 10x20x25mm.
- * Light without driver comes with brown and blue lead wires, and it cannot be directly connected to 220V AC. Customer-provided driver shall match the specification of LED source.

Licensed by "WAC" trademark holder - WAC LIGHTING, USA

Chinese Marketing Headquarters : WAC Lighting (Shanghai) Co, Ltd.

Address : 14,Lane 299, Bi Sheng Road, Shanghai 201204,China China factory : Manufactured WAC Lighting (Dongguan) Co, Ltd.

Address : 390, Qingfeng Road, Qingxi Town, Dngguan, Guangdong. Postal code: 523653

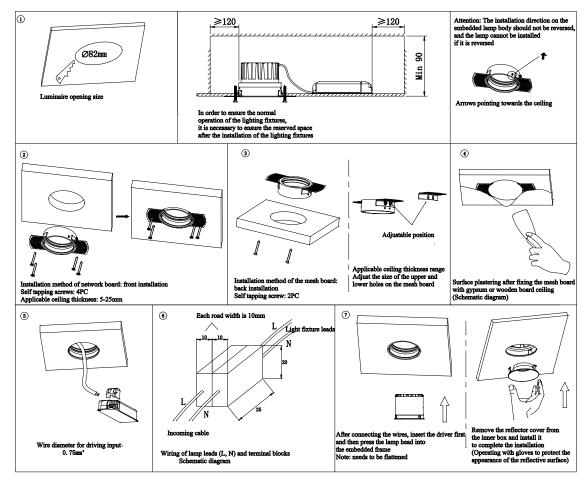


Model: ULTRA 3" Circular borderless lamp (DLN34/DWN32)

Installation Precautions:

- 1. Please read the instruction manual carefully and follow the instructions before installation;
- 2. The product is installed by a professional electrician. To avoid the risk of electric shock, please confirm to turn off the power before installation and maintenance;
- 3. Suitable for indoor installation and use (not suitable for humid environments);
- 4. The lighting fixtures can be embedded into the surface of the ceiling, but do not cover them with insulation or flammable materials to avoid causing a fire;
- 5. Do not install the lighting fixtures on unstable and unstable skylights to prevent them from falling;
- 6. The light source of this lamp is non replaceable, and once it needs to be replaced (such as at the end of the lamp's lifespan), the entire lamp should be replaced;
- 7. Keep this manual properly for future use.

Light Installation and Wiring:

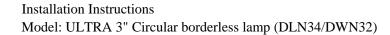


- If the driver of the light comes with lead wires, and the leads need to be connected with an independent terminal block (refer to Figure 3 for wiring), the size of the terminal block for each line should not be less than 10x20x25mm.
- Light without driver comes with red and black lead wires, and it cannot be directly connected to 220V AC. Customer-provided driver shall match the specification of LED source

Licensed by "WAC" trademark holder - WAC LIGHTING, USA

Chinese Marketing Headquarters : WAC Lighting (Shanghai) Co, Ltd.

: 14,Lane 299, Bi Sheng Road, Shanghai 201204,China Address China factory : Manufactured WAC Lighting (Dongguan) Co, Ltd. Address





DLN34 series disassembly and assembly reflector cover (Figure 8, 9), DWN32 Wall Wash Light **Outlet Adjustment (Figure 10)**

